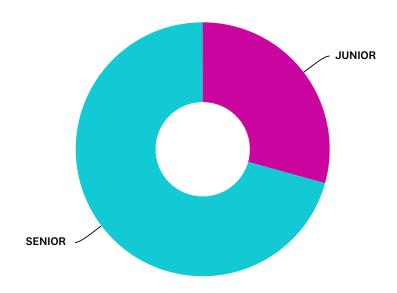
### Q1 YOUR ACADEMIC STANDING?

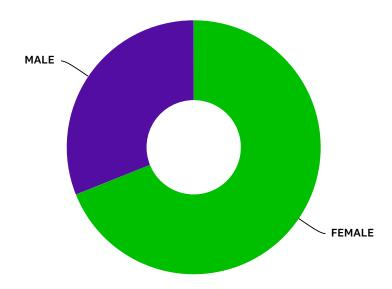
Answered: 75 Skipped: 0



ANSWER CHOICES	RESPONSES	
FRESHMAN	0.00%	0
SOPHOMORE	0.00%	0
JUNIOR	29.33%	22
SENIOR	70.67%	53
TOTAL		75

### Q2 YOUR GENDER?

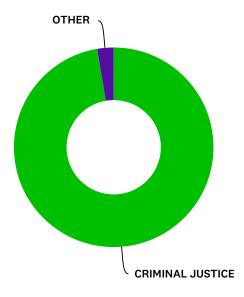
Answered: 74 Skipped: 1



ANSWER CHOICES	RESPONSES	
FEMALE	68.92%	51
MALE	31.08%	23
TOTAL		74

### Q3 MAJOR?

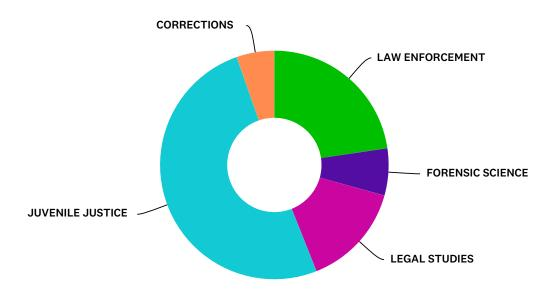
Answered: 75 Skipped: 0



ANSWER CHOICES	RESPONSES	
CRIMINAL JUSTICE	97.33%	73
OTHER	2.67%	2
TOTAL		75

### Q4 CONCENTRATION?

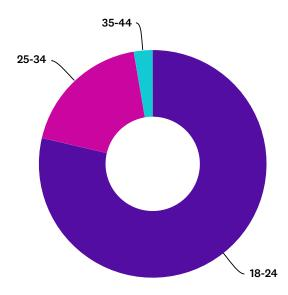
Answered: 75 Skipped: 0



ANSWER CHOICES	RESPONSES	
LAW ENFORCEMENT	22.67%	17
FORENSIC SCIENCE	6.67%	5
LEGAL STUDIES	14.67%	11
JUVENILE JUSTICE	50.67%	38
CORRECTIONS	5.33%	4
TOTAL		75

### Q5 YOUR AGE?

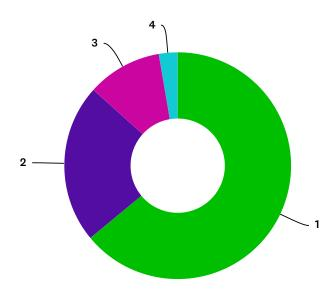
Answered: 75 Skipped: 0



ANSWER CHOICES	RESPONSES	
Under 18	0.00%	0
18-24	78.67%	59
25-34	18.67%	14
35-44	2.67%	2
TOTAL		75

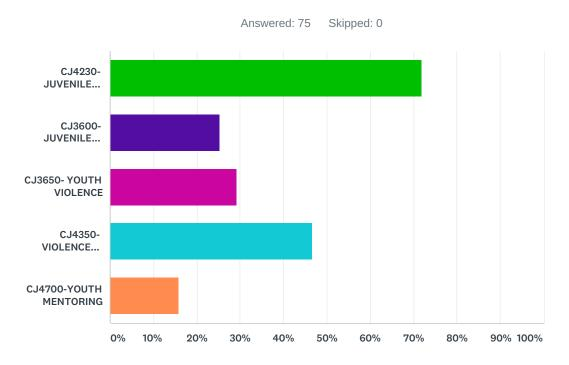
## Q6 NO. OF YOUTH YOU HAVE MENTORED, INCLUDING THIS SEMESTER?

Answered: 75 Skipped: 0



ANSWER CHOICES	RESPONSES	
1	64.00%	48
2	22.67%	17
3	10.67%	8
4	2.67%	2
5	0.00%	0
TOTAL		75

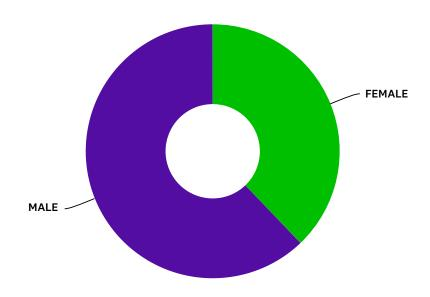
## Q7 MENTORING CLASSES YOU HAVE COMPLETED OR CURRENTLY ENROLLED IN:



ANSWER CHOICES	RESPONSES	
CJ4230- JUVENILE JUSTICE	72.00%	54
CJ3600- JUVENILE CORRECTIONS	25.33%	19
CJ3650- YOUTH VIOLENCE	29.33%	22
CJ4350- VIOLENCE AGAINST CHILDREN	46.67%	35
CJ4700-YOUTH MENTORING	16.00%	12
Total Respondents: 75		

### Q8 PROTEGEE'S GENDER?

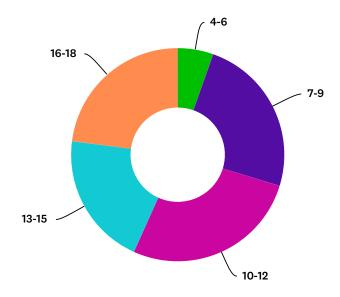
Answered: 74 Skipped: 1



ANSWER CHOICES	RESPONSES	
FEMALE	37.84%	28
MALE	62.16%	46
TOTAL		74

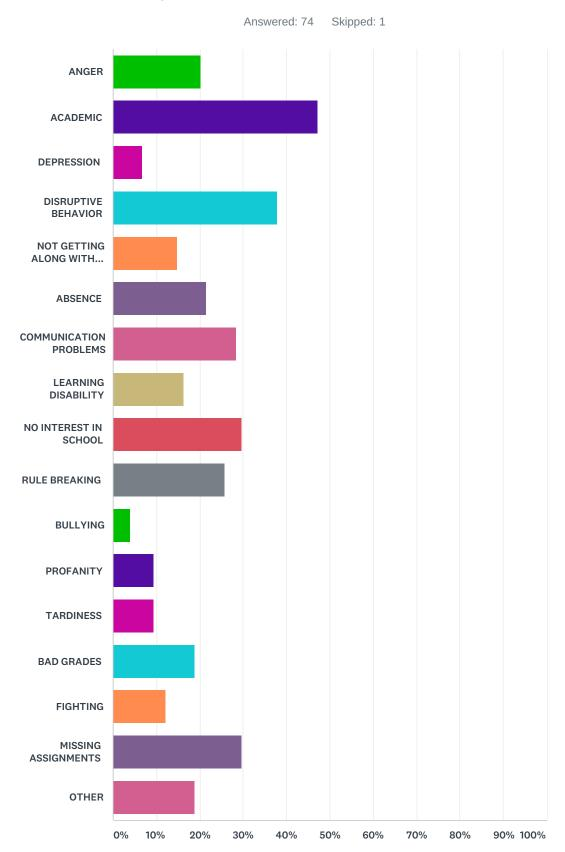
### Q9 PROTEGEE AGE?

Answered: 74 Skipped: 1



ANSWER CHOICES	RESPONSES	
4-6	5.41%	4
7-9	24.32%	18
10-12	27.03%	20
13-15	20.27%	15
16-18	22.97%	17
OTHER	0.00%	0
TOTAL		74

#### Q10 YOUTH'S MAIN PROBLEM

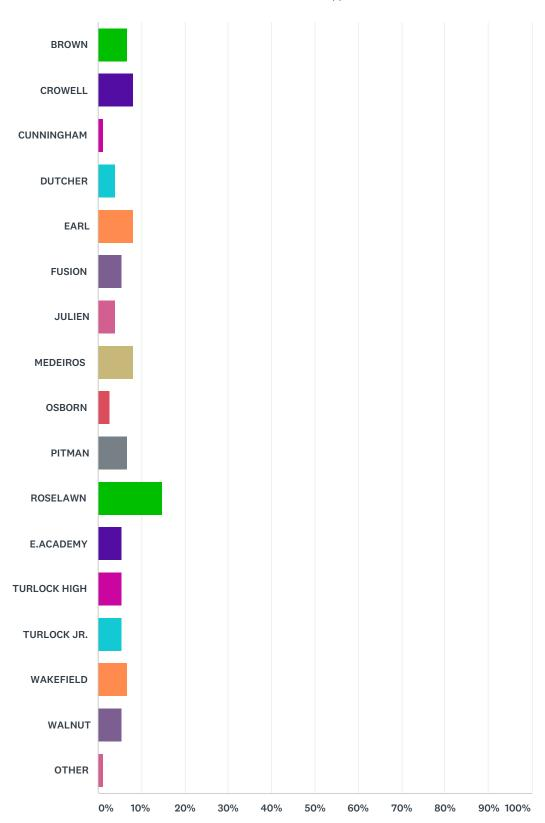


ANSWER CHOICES RESPONSES

ANGER	20.27%	15
ACADEMIC	47.30%	35
DEPRESSION	6.76%	5
DISRUPTIVE BEHAVIOR	37.84%	28
NOT GETTING ALONG WITH PEERS	14.86%	11
ABSENCE	21.62%	16
COMMUNICATION PROBLEMS	28.38%	21
LEARNING DISABILITY	16.22%	12
NO INTEREST IN SCHOOL	29.73%	22
RULE BREAKING	25.68%	19
BULLYING	4.05%	3
PROFANITY	9.46%	7
TARDINESS	9.46%	7
BAD GRADES	18.92%	14
FIGHTING	12.16%	9
MISSING ASSIGNMENTS	29.73%	22
OTHER	18.92%	14
Total Respondents: 74		

#### Q11 SCHOOL?



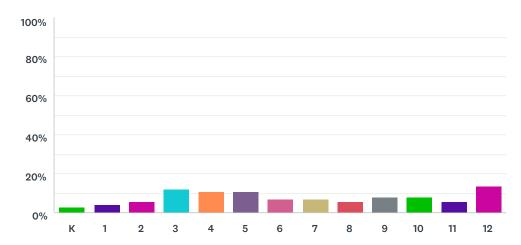


ANSWER CHOICES RESPONSES

BROWN	6.76%	5
CROWELL	8.11%	6
CUNNINGHAM	1.35%	1
DUTCHER	4.05%	3
EARL	8.11%	6
FUSION	5.41%	4
JULIEN	4.05%	3
MEDEIROS	8.11%	6
OSBORN	2.70%	2
PITMAN	6.76%	5
ROSELAWN	14.86%	11
E.ACADEMY	5.41%	4
TURLOCK HIGH	5.41%	4
TURLOCK JR.	5.41%	4
WAKEFIELD	6.76%	5
WALNUT	5.41%	4
OTHER	1.35%	1
TOTAL		74

### Q12 PROTEGEE'S GRADE

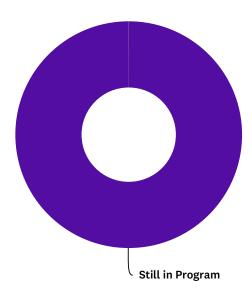
Answered: 74 Skipped: 1



ANSWER CHOICES	RESPONSES	
K	2.70%	2
1	4.05%	3
2	5.41%	4
3	12.16%	9
4	10.81%	8
5	10.81%	8
6	6.76%	5
7	6.76%	5
8	5.41%	4
9	8.11%	6
10	8.11%	6
11	5.41%	4
12	13.51%	10
TOTAL		74

#### Q13 YOUTH'S CURRENT PROGRAM STATUS

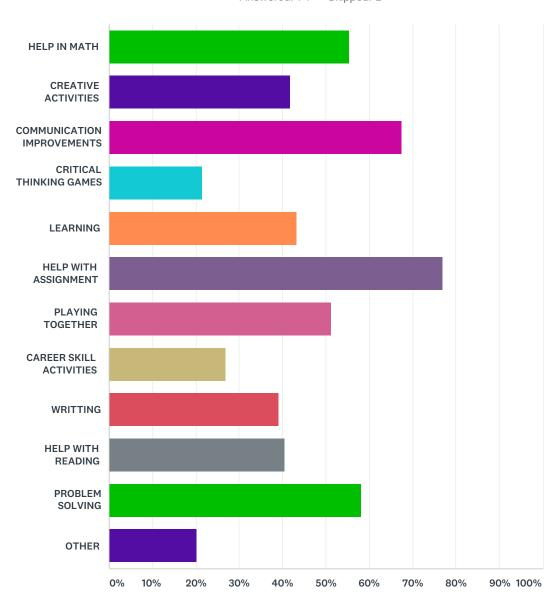
Answered: 74 Skipped: 1



ANSWER CHOICES	RESPONSES	
Neither agree nor disagree	0.00%	0
Still in Program	100.00%	74
Disagree	0.00%	0
Graduated	0.00%	0
Agree	0.00%	0
Dropped out	0.00%	0
Strongly agree	0.00%	0
TOTAL		74

### Q14 THINGS YOU WORKED ON?



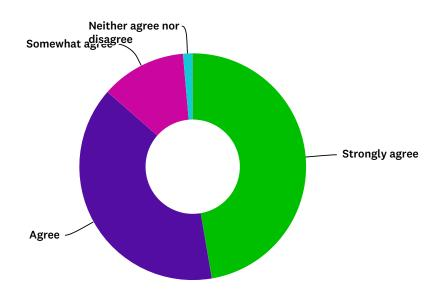


ANSWER CHOICES	RESPONSES	
HELP IN MATH	55.41%	41
CREATIVE ACTIVITIES	41.89%	31
COMMUNICATION IMPROVEMENTS	67.57%	50
CRITICAL THINKING GAMES	21.62%	16
LEARNING	43.24%	32
HELP WITH ASSIGNMENT	77.03%	57
PLAYING TOGETHER	51.35%	38
CAREER SKILL ACTIVITIES	27.03%	20

WRITTING	39.19%	29
HELP WITH READING	40.54%	30
PROBLEM SOLVING	58.11%	43
OTHER	20.27%	15
Total Respondents: 74		

# Q15 YOUR RELATIONSHIP WITH YOUR LAST PROTEGEE WAS GREAT.

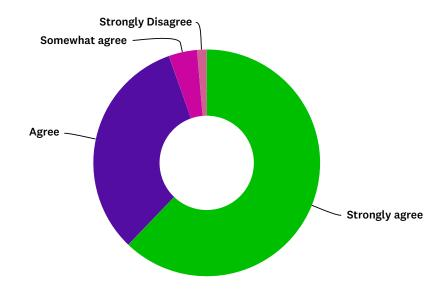
Answered: 74 Skipped: 1



ANSWER CHOICES	RESPONSES	
Strongly agree	47.30%	35
Agree	39.19%	29
Somewhat agree	12.16%	9
Neither agree nor disagree	1.35%	1
Somewhat disagree	0.00%	0
Disagree	0.00%	0
Strongly Disagree	0.00%	0
TOTAL		74

#### Q16 DID YOU ENJOY MENTORING YOUR PROTEGEE?

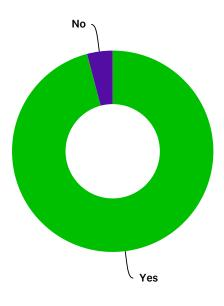
Answered: 74 Skipped: 1



ANSWER CHOICES	RESPONSES	
Strongly agree	62.16%	46
Agree	32.43%	24
Somewhat agree	4.05%	3
Neither agree nor disagree	0.00%	0
Somewhat disagree	0.00%	0
Disagree	0.00%	0
Strongly Disagree	1.35%	1
TOTAL		74

### Q17 ARE YOU WILLING TO WORK WITH YOUR PROTEGEE AGAIN?

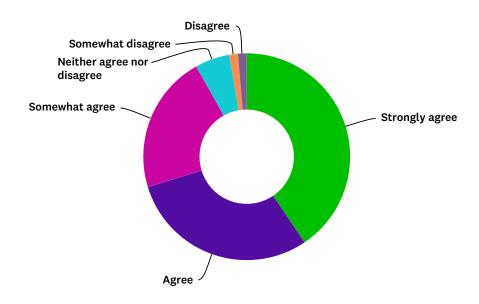
Answered: 73 Skipped: 2



ANSWER CHOICES	RESPONSES	
Yes	95.89%	70
No	4.11%	3
Somewhat agree	0.00%	0
Neither agree nor disagree	0.00%	0
Somewhat disagree	0.00%	0
Disagree	0.00%	0
TOTAL		73

## Q18 YOUR PROTEGEE WAS HIGHLY MOTIVATED TO WORK WITH YOU.

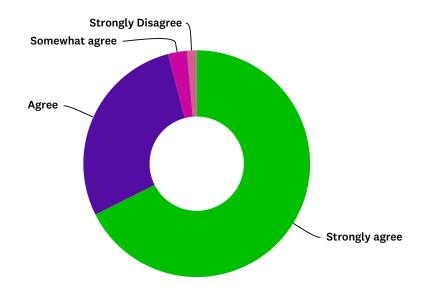
Answered: 74 Skipped: 1



ANSWER CHOICES	RESPONSES	
Strongly agree	40.54%	30
Agree	29.73%	22
Somewhat agree	21.62%	16
Neither agree nor disagree	5.41%	4
Somewhat disagree	1.35%	1
Disagree	1.35%	1
Strongly Disagree	0.00%	0
TOTAL		74

# Q19 ARE YOU GLAD TO HAVE PARTICIPATED IN THE MENTORING PROGRAM DURING THIS SEMESTER?

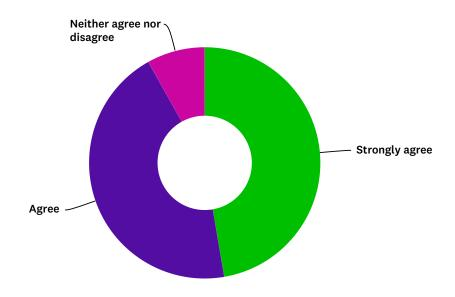
Answered: 74 Skipped: 1



ANSWER CHOICES	RESPONSES	
Strongly agree	67.57%	50
Agree	28.38%	21
Somewhat agree	2.70%	2
Neither agree nor disagree	0.00%	0
Somewhat disagree	0.00%	0
Disagree	0.00%	0
Strongly Disagree	1.35%	1
TOTAL		74

# Q20 DURING THIS SEMESTER DID YOU SIGNIFICANTLY HELP YOUR PROTEGEE?

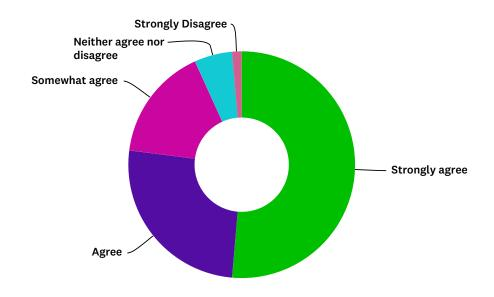
Answered: 74 Skipped: 1



ANSWER CHOICES	RESPONSES	
Strongly agree	47.30%	35
Agree	44.59%	33
Neither agree nor disagree	8.11%	6
Disagree	0.00%	0
Strongly disagree	0.00%	0
TOTAL		74

#### Q21 DURING THIS SEMESTER DID YOU LEARN ALOT ABOUT AT-RISK YOUTH THROUGH MENTORING?

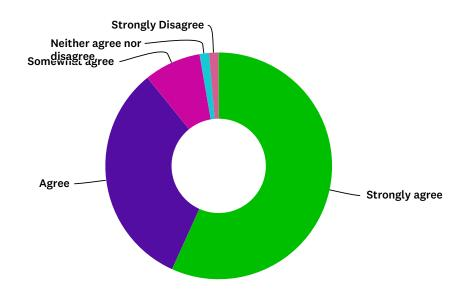
Answered: 74 Skipped: 1



ANSWER CHOICES	RESPONSES	
Strongly agree	51.35%	38
Agree	25.68%	19
Somewhat agree	16.22%	12
Neither agree nor disagree	5.41%	4
Somewhat disagree	0.00%	0
Disagree	0.00%	0
Strongly Disagree	1.35%	1
TOTAL		74

#### Q22 DID YOU ENJOY WORKING WITH AT-RISK YOUTH?

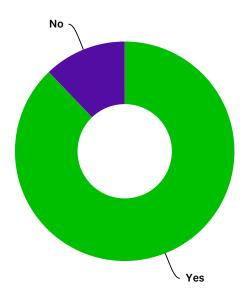
Answered: 74 Skipped: 1



ANSWER CHOICES	RESPONSES	
Strongly agree	56.76%	42
Agree	32.43%	24
Somewhat agree	8.11%	6
Neither agree nor disagree	1.35%	1
Somewhat disagree	0.00%	0
Disagree	0.00%	0
Strongly Disagree	1.35%	1
TOTAL		74

### Q23 WAS IT EASY TO CONTACT YOUR PROTEGEE?

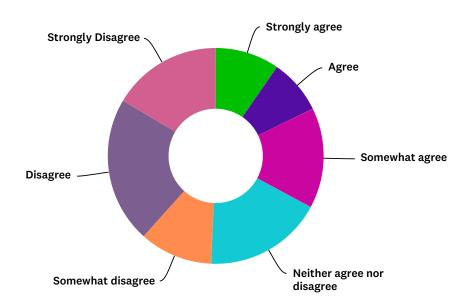
Answered: 74 Skipped: 1



ANSWER CHOICES	RESPONSES	
Yes	87.84%	65
No	12.16%	9
Somewhat agree	0.00%	0
Neither agree nor disagree	0.00%	0
Somewhat disagree	0.00%	0
Disagree	0.00%	0
Strongly Disagree	0.00%	0
TOTAL		74

## Q24 MANY TIMES I WAS CONFUSED ABOUT WHAT TO DO OR TALK ABOUT WITH MY PROTEGEE.

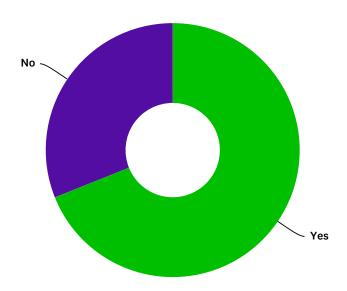
Answered: 73 Skipped: 2



ANSWER CHOICES	RESPONSES	
Strongly agree	9.59%	7
Agree	8.22%	6
Somewhat agree	15.07%	11
Neither agree nor disagree	17.81%	13
Somewhat disagree	10.96%	8
Disagree	21.92%	16
Strongly Disagree	16.44%	12
TOTAL		73

## Q25 DO YOU PLAN TO WORK WITH AT-RISK YOUTH AFTER GRADUATING?

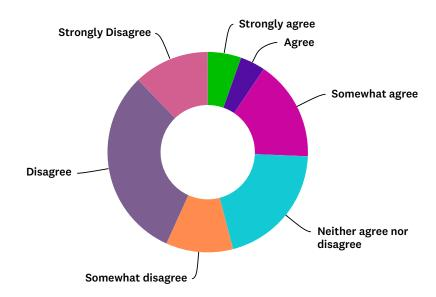
Answered: 74 Skipped: 1



ANSWER CHOICES	RESPONSES	
Yes	68.92%	51
No	31.08%	23
Somewhat agree	0.00%	0
Neither agree nor disagree	0.00%	0
Somewhat disagree	0.00%	0
Disagree	0.00%	0
Strongly Disagree	0.00%	0
TOTAL		74

#### Q26 IT WAS VERY CHALLENGING TO WORK WITH ANY PROTEGEE.

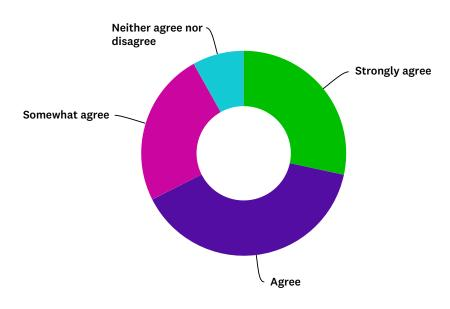
Answered: 74 Skipped: 1



ANSWER CHOICES	RESPONSES	
Strongly agree	5.41%	4
Agree	4.05%	3
Somewhat agree	16.22%	12
Neither agree nor disagree	20.27%	15
Somewhat disagree	10.81%	8
Disagree	31.08%	23
Strongly Disagree	12.16%	9
TOTAL		74

## Q27 SOME OF THE INTERVENTION OR THINGS YOU DID WITH THE PROTEGEE MADE A DIFFERENCE.

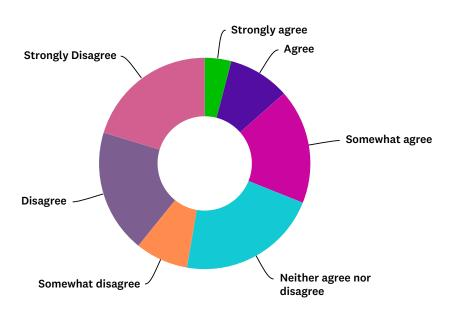
Answered: 74 Skipped: 1



ANSWER CHOICES	RESPONSES	
Strongly agree	28.38%	21
Agree	39.19%	29
Somewhat agree	24.32%	18
Neither agree nor disagree	8.11%	6
Somewhat disagree	0.00%	0
Disagree	0.00%	0
Strongly Disagree	0.00%	0
TOTAL		74

## Q28 SOME OF THE THINGS YOU DID WITH THE PROTEGEE DID NOT MAKE ANY DIFFERENCE.

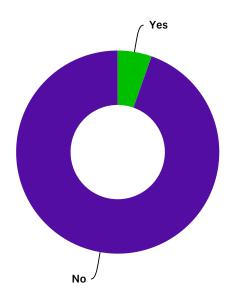
Answered: 74 Skipped: 1



ANSWER CHOICES	RESPONSES	
Strongly agree	4.05%	3
Agree	9.46%	7
Somewhat agree	17.57%	13
Neither agree nor disagree	21.62%	16
Somewhat disagree	8.11%	6
Disagree	18.92%	14
Strongly Disagree	20.27%	15
TOTAL		74

## Q29 DID YOUR PROTEGEE CHANGE SCHOOLS DURING THIS SEMESTER?

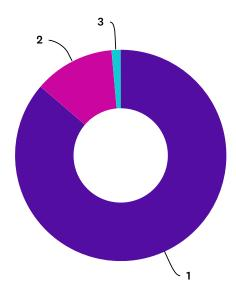
Answered: 74 Skipped: 1



ANSWER CHOICES	RESPONSES	
Yes	5.41%	4
No	94.59%	70
TOTAL		74

# Q30 HOW MANY PROTEGEES DID YOU MENTOR DURING THIS SEMESTER

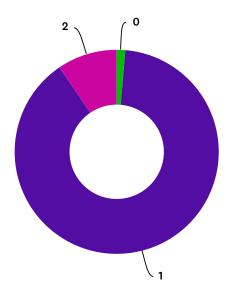
Answered: 73 Skipped: 2



ANSWER CHOICES	RESPONSES	
0	0.00%	0
1	86.30%	63
2	12.33%	9
3	1.37%	1
TOTAL		73

# Q31 HOW MANY PROTEGEES WOULD YOU PREFER DURING A SEMESTER?

Answered: 74 Skipped: 1



ANSWER CHOICES	RESPONSES	
0	1.35%	1
1	89.19%	66
2	9.46%	7
3	0.00%	0
TOTAL		74

# Q32 WHAT DID YOU DO TO HELP YOUR PROTEGEE THAT WORKED?

Answered: 74 Skipped: 1

### Q33 WHAT DID NOT WORK?

Answered: 73 Skipped: 2

## Q34 DO YOU HAVE ONE SUGGESTION THAT CAN HELP FOR THE NEXT SEMESTER IN ASSISTING THIS PROTEGEE?

Answered: 72 Skipped: 3

# Q35 WHAT WERE THE CHALLENGES AND SUCCESSES YOU ENCOUNTERED DURING THIS SEMESTER IN RELATION TO YOUR MENTORING ASSIGNMENTS? YOU MAY TALK ABOUT INTERVENTIONS THAT WORKED, AND INTERVENTIONS THAT DID NOT WORK.

Answered: 71 Skipped: 4